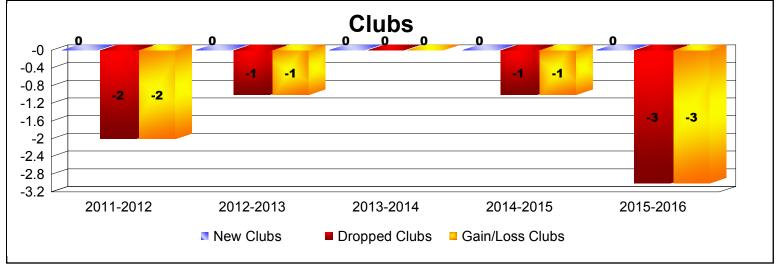
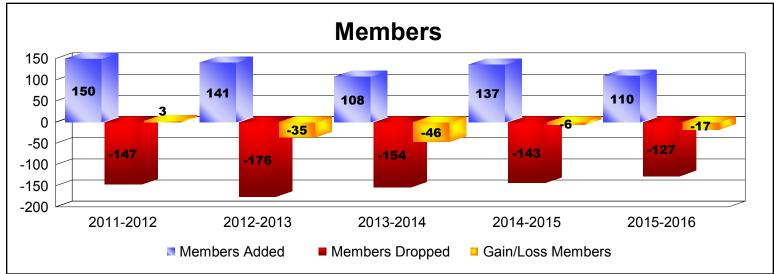
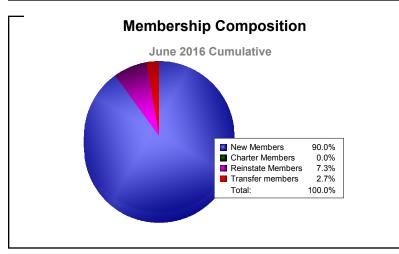
District 36 G

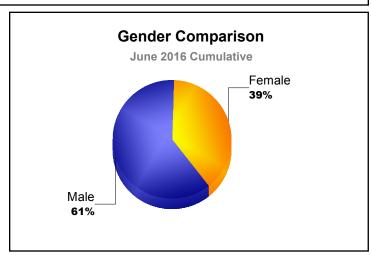
As of June 2016 Cumulative

Year	New Clubs	Dropped Clubs	Gain/ Loss Clubs	New Members	Charter Members	Reinstate Members	Transfer Members	Total Member Added	Total Members Dropped	Gain/ Loss Members
2011-2012	0	-2	-2	133	0	10	7	150	-147	3
2012-2013	0	-1	-1	116	18	3	4	141	-176	-35
2013-2014	0	0	0	88	3	12	5	108	-154	-46
2014-2015	0	-1	-1	126	3	5	3	137	-143	-6
2015-2016	0	-3	-3	99	0	8	3	110	-127	-17
Average	0	-1	-1	112	5	8	4	129	-149	-20









MBR0065 Page 1 of 1 9/15/2016 10:46:20AM